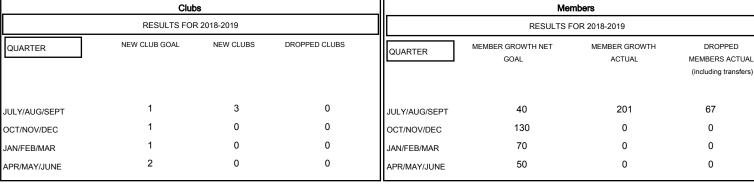


## MONTHLY MEMBERSHIP PROGRESS REPORT

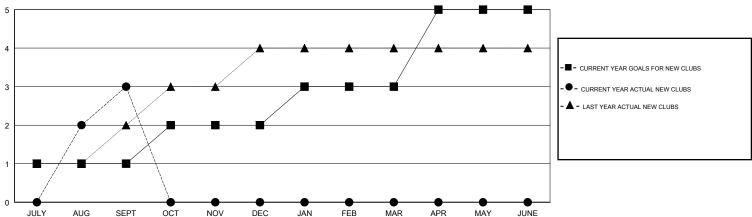
## District 324B4

Results as of: 09/30/2018

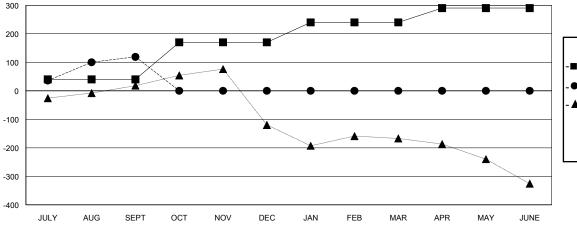




## GOALS AND ACTUAL NEW CLUBS CUMULATIVE









DROPPED CLUBS: 0		29 CLUBS OF 131 ADDED 1 OR MORE NEW MEMBERS	<u>(</u>
DROPPED MEMBERS			,
DECEASED	6	CLICK HERE FOR CUMULATIVE	тот
OTHER	61	MEMBERSHIP DATA	FAM
TOTAL	67		

TOTAL FAMILY UNIT M	1,311			
Women Percentage				
FEMALE	742 (16.48%)			
MALE	3,761 (83.52%)			
GENDER DISTR	GENDER DISTRIBUTION			